

RELAX -INNOVATIVE PERFECTION

The GK-RELAX side entry bath is designed to be used in many different bathing areas. An electrically powered wide opening door allows quick and easy side access.

The design of the bath also allows easy access for most patient hoists.





chnology







RECLINING-TUB RELAX



eorg Krämer Ges.m.b.H. & Co.KG


A-4061 Pasching Neuhauserweg 14

Tel. +43 / (0)7229 / 644 50 Fax +43 / (0)7229 / 70 664 office@gk-medizinmechanik.at www.gk-medizinmechanik.at

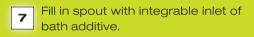








6 Filling of the bath, adjustment of disinfectant and hydro-massage are all controlled from the control panel. The water temperature is controlled by an approved thermostatic valve.



B The hydro-massage system is a fully adjustable patented 2 jet system. It is self emptying and can be disinfected.



9 The GK-Relax is available with an electronically controlled disinfection system. This allows the amount of disinfectant to be adjusted to the required level.





Optional: manual door locking
 Cushion set in 4 parts included in scope of delivery

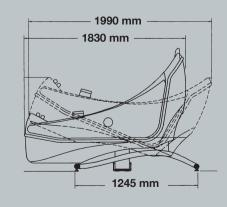
4

3



DETAILS.





MECHANIK

The Relax Bath has an automatic fill, which allows a set volume of water at a controlled temperature to fill the bath. This saves time allowing more time for patient care.

TECHNICAL DATA:	
Supply:	 Hot and cold water with check valve 1/2"
	Connector DN 50
	 Power supply 230V/50Hz
	equipotential bonding
Weight:	• ca. 150 kg
Tub filling:	• ca. 90 - 130 liters
Certificate:	• CE-Sign

